

Project	
Item	
Quantity	
Date	

Model

CHEFTOP MIND.Maps™ ZERO COUNTERTOP



Energy efficiency 39.3 kWh/day - 0 kg CO₂/day*

*More details on the last page.

Combi ove	n	Electric		
7 trays GN 1/1		Hinge on the left side		
Control panel with 7-segment display				
Voltage:	380-415V 3N~ / 220-240V 3~ / 220-240V 1~			



Description

Concrete, robust and easy to use combi oven, ideal for handling traditional cooking processes (steaming, roasting and browning). It uses the STEAM.Plus technology to steam food and the AIR.Plus technology to distribute heat throughout the cooking chamber, ensuring uniformity and fast cooking times. Ideal for kitchens looking for maximum results, with minimum investments.

Standard cooking features Programs

- 12 quick programs
- Store up to 99 programs

Manual cooking

- Temperature: 30 °C 260 °C
- Up to 3 cooking steps

Advanced and automatic cooking features Unox Intensive Cooking

- DRY.Plus: rapidly extracts humidity from the cooking chamber
- STEAM.Plus: creates instant humidity
- AIR.Plus: multiple fans with reverse gear and 2 speed settings





App and web services

Key features

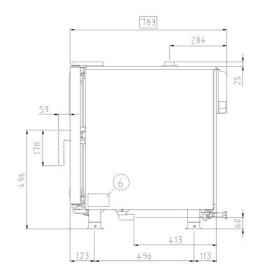
- Cooking chamber in high-resistance AISI 304 stainless steel with rounded edges
- · Double glass
- Cooking chamber lighting through LED lights embedded in the
- Tray supports with anti-tip system
- Drip collection system integrated in the door which works even when the door is open
- 2-speed fan system and high-performance circular heating elements

App and web services

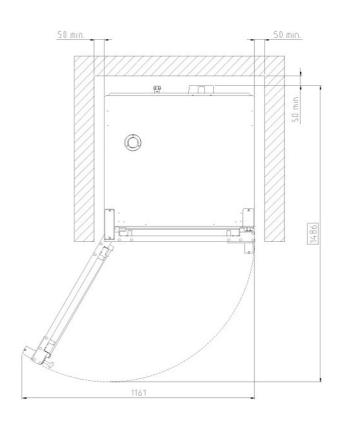
Accessories

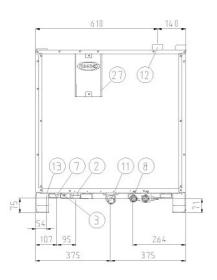
- Neutral cabinet: recommended solution to optimize your kitchen layout and always have everything in the right place
- Stand: the multifunctional support ideal for storing trays safely and placing your oven at the perfect height to work
- QUICK.Load and trolley system
- Cooking Essentials: special trays











Dimensions and weight

Width	750 mm
Depth	783 mm
Height	843 mm
Net weight	72 kg
Tray pitch	67 mm

Connection positions

CU	connection positions	
2	2 Terminal board power supply	
3	3 Unipotential terminal	
6	Technical data plate	
7	Safety thermostat	
8	8 3/4" female NPT water inlet	
10	Rotor.KLEAN™ inlet	

11 Chamber drain pipe12 Hot fumes exhaust chimney13 Accessories connection27 Cooling air outlet



Electrical power supply

ziecericai potrei se	-PP-3			
STANDARD				
Voltage	380-415 V			
Phase	~3PH+N+PE			
Frequency	50 / 60 Hz			
Total power	11,7 kW			
Max Amp draw	17.5 A			
Required breaker size	25 A			
Power cable requirements*	5G x 2,5 mm^2			
Plug	NOT INCLUDED			
OPTION A				
Voltage	220-240 V			
Phase	~3PH+PE			
Frequency	50 / 60 Hz			
Total power	11,7 kW			
Max Amp draw	30 A			
Required breaker size	32 A			
Power cable requirements*	4G x 4 mm^2			
Plug	NOT INCLUDED			
OPTION B				
Voltage	220-240 V**			
Phase	~1PH+PE			
Frequency	50 / 60 Hz			
Total power	11,7 kW			
Max Amp draw	51.5 A			
Required breaker size	63 A			
Power cable requirements*	3G x 10 mm^2			
Plug	NOT INCLUDED			
**Electric connection kit				
Item	XUC129			
Voltage	220-240 V			

 $[\]hbox{*Recommended size - observe local ordinance}.$

Phase ~1PH+PE

Energy efficiency

Consumption

CO₂ emission

**The estimate includes only direct emissions produced by the oven. Indirect emissions can be reduced to zero by choosing to purchase energy from renewable sources.

Estimate based on daily use of the oven (300 days/year):

6 light loads of roast chickens (loaded at 20%), 1 full load of roast potatoes, 3 full loads cooking with steam 2 hours in an empty oven at 180 $^{\circ}$ C.

Estimated assuming the following weekly washing programs (42 weeks/year):

1 long wash, 1 medium wash.

Installation requirements

Installations must comply with all local electrical systems, particularly as for minimum wire gauge required for field connection, hydraulic and ventilation supply. Exhaust and fume analysis must be performed in case of gas ovens.

Register to DDC Service to access data and product specifications.